




A premier business destination with essential staff amenity.

- Train Station
- A Piccolino
- B Yu
- © Aldeli D Waitrose
- E Tesco Express
- F Post Office
- G Bubble Room
- (H) Costa
- 1 Parea
- J The Alderley Bar & Grill
- (K) The Merlin Hotel
- Library
- M Pharmacy



On the doorstep

In the immediate vicinity, Alderley Edge provides all the essential amenities you and your staff could need, restaurants, a bakery, butchers, pharmacies, newsagents, travel agents, coffee shops, flower shops, a library, post office and hotels.

A short walk





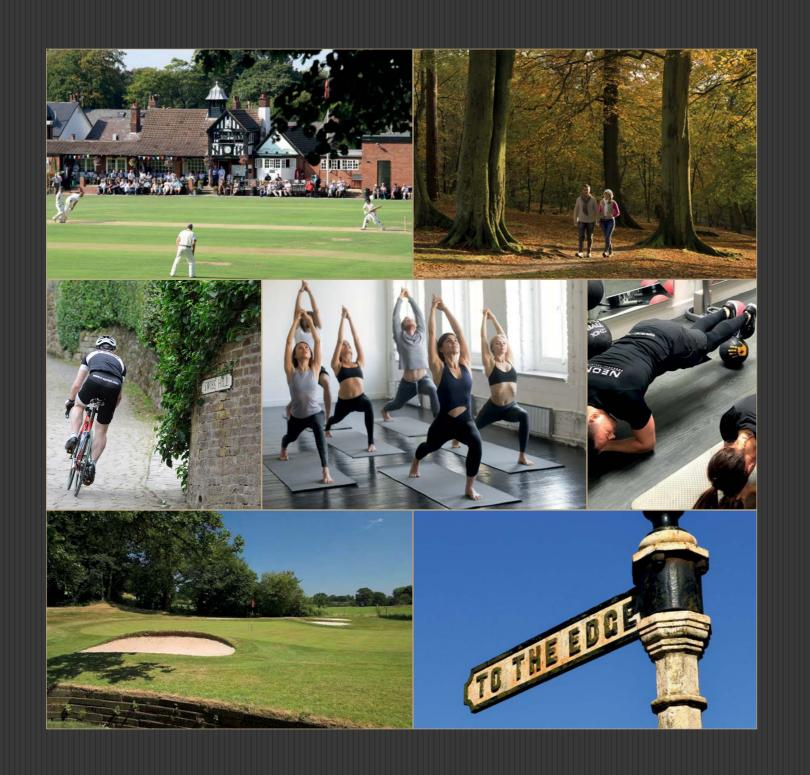
Balancing business with pleasure.

Alderley Edge offers the perfect location for the conscientious employer seeking to attract employee talent who wish to maintain a healthy work / life balance.

Working hard and playing hard can be achieved at the same time with a location that caters for everyone. Staff have the opportunity to relax and socialise in the broad range of restaurants, bars and coffee shops many of which offer local produce. Those with a more active lifestyle are easily satisfied. Golf, cricket and excellent cycling on the flat Cheshire lanes or hills of the Peak District are but a few activities available with convenience.

Train, or recover with one of the numerous local personal trainers and gyms or find your 'edge' with a Dee does yoga class.

Living life on the edge





Commuting made easy – client access made simple

Located immediately next to Alderley Edge railway station and just a few minutes to the A34 by-pass, Queens Court is superbly positioned for your business.

Alderley Edge train station offers direct and frequent services to Manchester Piccadilly (28 minute travel time), Stockport (15 minute travel time) and London Euston (2 hour travel time).



The A34 bypass provides a speedy connection to the M60 and Manchester City Centre, whilst the M6 and M56 are a short car journey away.

Manchester Airport, which offers flights to over 200 destinations worldwide, is within a 15-minute drive to Alderley Edge.

Bus services run from directly outside Queens Court, providing services to Manchester Airport, Altrincham, Macclesfield, Wilmslow, Knutsford, Cheadle & East Didsbury.





Second Floor

1,625 – 5,600 Sq Ft (151 - 520 Sq M)

The 2nd floor comprises a modern refurbished workspace benefitting from;

- New suspended ceilings
- New LED lighting
- Gas central heating (option to air condition)
- · Conference/meeting room facilities available
- · On-site building manager
- · On-site parking available

Whole Floor or Penthouse Suites


Example fit-out

- 1 x 12 person boardroom
- 2 x 8 person external meeting room
- 4 x Internal pods
- 52 x Desks open plan office (1600mm)
- 2 x Collaboration/information meeting area
- 2 x Print area
- 1x Comms/store room
- 1 x Breakout area














A unique opportunity to locate your business In a striking building full of character in the heart of Alderley Edge, Cheshire.

> To discuss how your own requirements can be accommodated at Queens Court please contact a member of the leasing team on

> > 01625 588200



www.orbit-developments.co.uk





Developer reserves the right to change the scheme in the future However, the Vendors / Lessors and Agents of intended as a general outline only. for the guidance of prospective purchasers or tenants, and do not constitute the whole or any part of an offer or contract. (2) They cannot guarantee the accuracy of any description, dimension or other details contained in these Particulars and prospective purchasers or tenants should not rely on them as statements of fact or representation, but must satisfy themselves as to the accuracy of such details. (3) No. employee of the Agents has any authority to make or give any epresentation or warranty, or enter into any contract whatsoever in relation to the property January 2023